# HELI-3



**ANTENNAS | HELI-3 SERIES** 

## CIRCULAR POLARISED, DIRECTIONAL MINE/TUNNEL ANTENNA

Wi-Fi; 2400 - 2500 MHz, 17.5 dBi













Machine



24-25 GHz







- Circular polarised HELI antenna provides enhanced signal propagation and connection stability within a tunnel
- Uni-directional radiates in one direction in a tunnel
- Covers Wi-Fi band from 2400 2500 MHz
- Careful mechanical design provides ruggedness, water and dust resistance (IP 65)
- Ideal for Mining & Tunnel M2M and Wi-Fi deployments
- Easy installation with eyebolts for ceiling use and ground plane



#### **Product Overview**

The HELI-3 is a high gain, directional antenna which complements our Wi-Fi MinePoynt tunnel and mine antennas. The combination of MinePoynt beam antennas for long distance Thru-tunnel links with this directional antenna, exploits Poynting's fifteen years' experience in designing and manufacturing antennas for underground mining data networks. The tunnel antenna is the ideal antenna for 2.4 - 2.5 GHz wireless applications in tunnels. In tests, both the data rate and range achieved with this antenna was greater than obtained when using linearly polarized panel antennas of the same gain. The hardy construction of this antenna makes it ideal for the mining environment. HELI-3 is a uni-directional antenna whilst the closely related HELI-8 is a bi-directional antenna. An intrinsically safe version of this antenna is available with code HELI-3-IS. The HELI-3 gives you a low-cost network infrastructure for current voice and data needs in mines and tunnels.

#### **Features**

- Uni-directional antenna
- High gain over the 2.4 GHz Wi-Fi band
- Improved performance due to circular polarisation
- Ideal for mining and tunnelling applications
- Versatile installation mounting options

#### **Application Areas**

- Supplementing fibre/cable networks by providing wireless "Hotspots" to areas to enhance mobility or extend networks to inaccessible areas such as mines and tunnels
- Underground telemetry
- Creation of complete in tunnel/mine wide data networks and/or internet connectivity
- Seamless connection to personnel using VOIP phones, smart devices and tablets
- M2M applications

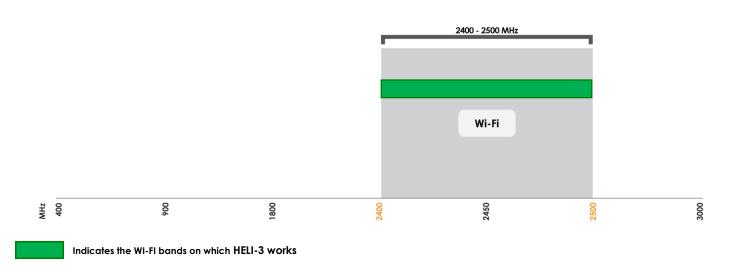






## **Frequency Bands**

The HELI-3 is a Wi-Fi / ISM antenna that works from  $2400 - 2500 \, \text{MHz}$ 



#### **Antenna Overview**

	Wi Fi
Ports	1
SISO / MIMO	SISO
Frequency Bands	2400 - 2500 MHz
Peak Gain	17.5 dBi
Coax Cable Type	N/A
Coax Cable Length	N/A
Connector Type	N-Type(F)

<sup>\*</sup>The connector is factory mounted to the antenna



**Electrical Specifications** 

Frequency bands: 2400-2500 MHz

**Gain (Max)** 17.5 dBi

**VSWR:** <1.3:1

Feed power handling: 30 W

**Input impedance:** 50 Ohm (nominal)

Polarisation: Left-Hand Circular

DC short: N/A

**Product Box Contents** 

Antenna: A-HELI-0003

Mounting bracket: Two 6mm eyebolts for ceiling mount

**Ordering Information** 

Commercial name: HELI-3

Order product code: A-HELI-0003

**EAN number:** 0707273468727

**Mechanical Specifications** 

**Product dimensions** 1040 mm x 145 mm x 120 mm

Packaged dimensions: 1060 mm x 160 mm x 160 mm

**Weight:** 2.35 kg

Packaged weight: 2.6 kg

Radome material: PVC

Radome colour: PANTONE 429C

RAL 7038

Mounting Type: Ceiling Mount using the two 6mm

eyebolts provided

**Environmental Specifications, Certification & Approvals** 

Wind Survival: <120 km/h

Temperature Range (Operating):  $-40^{\circ}\text{C} \text{ to } +70^{\circ}\text{C}$ 

Environmental Conditions: Outdoor/Indoor

Water ingress protection ratio/standard: IP 65

Salt Spray: MIL-STD 810F /ASTM B117

Operating Relative Humidity: Up to 98%

**Storage Humidity:** 5% to 95% - non-condensing

**Storage Temperature:** -20°C to +70°C

Enclosure Flammability Rating: UL 94-HB

Impact resistance: IK 08

**Product Safety &** Complies with CE and RoHS standards **Environmental:** 

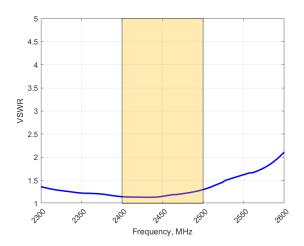






#### **Antenna Performance Plots**

#### **VSWR**

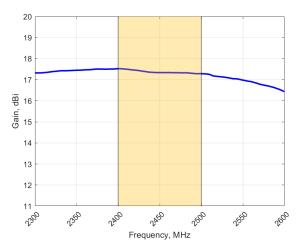


#### Voltage Standing Wave Ratio (VSWR)

VSWR is a measure of how efficiently radio-frequency power is transmitted from a power source, through a transmission line, into a load. In an ideal system, 100% of the energy is transmitted which corresponds to a VSWR of 1:1.

The HELI-3 delivers superior performance across all bands with a VSWR of <1.3:1 or better across 90% of the bands.

## GAIN (EXCLUDING CABLE LOSS)



#### Gain\* in dBi

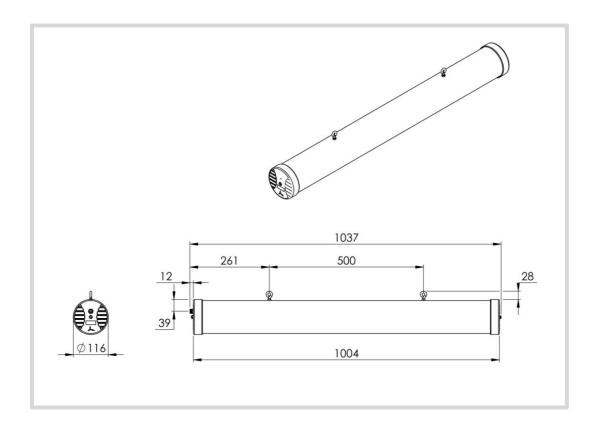
17.5 dBi is the peak gain across all bands from 2400 – 2500 MHz

Gain @ 2400 - 2500 MHz:

17.5 dBi

\*Antenna gain measured with polarisation aligned standard antenna

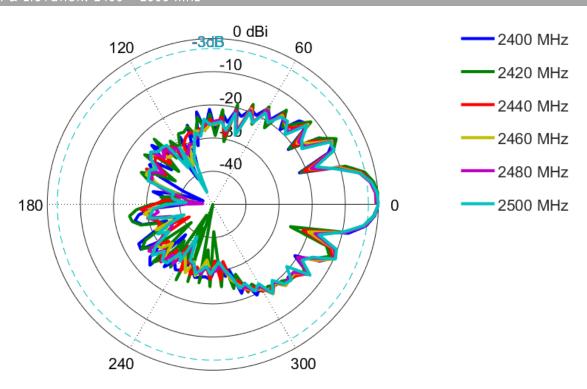
## **Technical Drawings**





## **Radiation Patterns**

## Azimuth & Elevation: 2400 – 2500 MHz





#### **Additional Accessories**

Extension Cables: Up to 15m HDF 195 (extension)

See accessories technical specifications on <a href="www.poynting.tech">www.poynting.tech</a>

## **Contact Poynting**

Poynting Antennas (Pty) Ltd - Head Office Unit 4, N1 Industrial Park Landmarks Avenue, Samrand, 0157 South Africa

**Phone:** +27 (0) 12 657 0050 **E-mail:** sales@poynting.co.za

## **Poynting Europe**

Regus Business Center Neue Messe Riem Kronstadter Straße 4 81677 München Germany

**Phone:** +49 89 208026538

**E-mail:** sales-europe@poynting.tech